REHABILITATION IN ACUTE TRAUMA CARE

Susan Biffl, MD 2017



OVERVIEW

- Many trauma patients will have a new onset temporary or permanently disabling condition
 - ► TBI
 - SCI
 - Critical care polyneuropathy/ myopathy
- Addressing rehab related issues early improves care
 - Rehab team
 - Focus on rehab issues
 - Patient/family education
- Partnership to better study long-term meaningful outcomes



ROLE OF REHABILITATION MEDICINE IN ACUTE CARE OF TRAUMA

- Participate in Development of care pathways and protocols for care of patients with functional needs
- Consultation to acute care team on rehab related issues
- Patient/family education on functional outcomes and care pathways
- Establish therapeutic relationship
- Institute rehab interventions during ICU/acute care stay
- Coordinate rehab plan for ongoing care
- Facilitate transitions to appropriate post acute care settings



Australasian Faculty of Rehabilitation Medicine



The Royal Australasian College of Physicians

WHO IS PART OF THE REHAB TEAM

- Rehab medicine
- Therapists- PT/OT/Speech
- Rehab Psychology
- Critical care team-
 - Medical Providers
 - Nursing
 - Respiratory therapy
 - Ancillary services
 - Medical Social Work, Case management
- Patient and family



PHYSIATRISTS – SPECIALIST IN FUNCTIONAL IMPAIRMENT

- Focus on the Functional Diagnosis
- Provide care across continuum of recovery
- Direct therapy programs
- Provide direct interventions and suggest care to promote recovery and avoid secondary complications
- Coordinate with other medical specialists short and long term
- Prescribe specialized equipment to promote function





PHYSICAL THERAPY

- Posture and mobility
 - ► Flexibility
 - ► Strength
 - Endurance
 - Acquisition and reacquisition of function
 - Equipment and strategies



OCCUPATIONAL THERAPY

- Participation and independence in activities of daily living
 - ► Feeding
 - Self care
 - Work and play
- Promote physical readiness for skill development
- Neurobehavioral readiness
- Equipment and strategies





SPEECH

- Communication and oral motor skills; including feeding and swallowing
- Promote physical readiness
- Promote neurocognitive readiness
- Equipment
 - High and low tech
- Assess swallowing and feeding safety
 - ► Texture
 - Technique
 - Progression





REHABILITATION PSYCHOLOGY

- Assess neuropsychological function and anticipate needs and strengths
- Promote emotional regulation
- Support cognitive recovery
- Assist in coping with trauma and loss
- Support reintegration into school and work environment
 - Education
 - Assessment
 - Planning for supportive environment



NURSING WITH REHABILITATION FOCUS

- Provide care while promoting independence and functional recovery
- Provide a supportive environment to promote emotional regulation and safety



FAMILY EDUCATION AND SUPPORT

- What will life be like?
 Support in making treatment decisions
- What can I do to help my loved one now?
- What happens when we leave here?



SPINAL CORD INJURY REHAB CONSULT

- ► Exam
- Start ongoing interventions to establish consistency
- Screen for TBI and address neurocognitive and neurobehavioral issues



- Assist with neuropathic pain strategies-breath controlled analgesia
- Skin protection-mattress, transfers, sitting, pressure relief
- Urinary management
- Bowel management
- Feeding- positioning, assess swallowing need for g tube
- Rehab team immediately following injury

Consortium for Spinal Cord Medicine Clinical Practice Guidelines 2008

UROLOGY MANAGEMENT-PREVENT DAMAGE, ACHIEVE FUNCTIONAL CONTINENCE

- Management
 - Baseline renal function anatomy
 - Start with Foley-
 - avoid trauma from increased pressure and reflux
 - Transition to CIC
 - Manage spasticity dysynergia,
 - Surgical options

- Functional Continence
 - Achievable goal
 - May be neglected in young children
 - May not have been continent prior to injury
 - CIC participation should be treated as a milestone

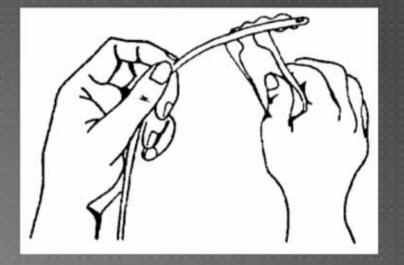
Generao Journal of Urology 2004 Samson Phys Med Rehabil Clin N Am 2007



BENEFITS OF CIC

High risk renal damage with cervical spine injuries

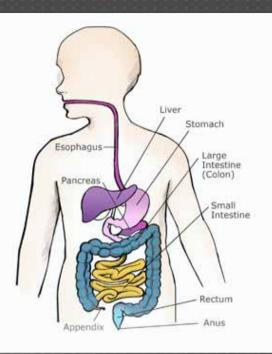
CIC and Anticholinergics prevent
 Hydronephrosis
 Scarring
 Reflux
 Trabeculation



Generao, Journal of Urology 2004


GI COMPLICATIONS SCI

- Upper GI bleed- esp above T6
- Ileus
- Pancreatitis
- Appendicitis
- Cholecystitis
- Gall stones
- SMA syndrome- more common quadriplegia
- Neurogenic Bowel
 - Start program ASAP



SCI BOWEL PROGRAM

- Attitude
- Equipment
- Functional skill acquisition
- >80% require oral and/or rectal med regimen
- Surgical options



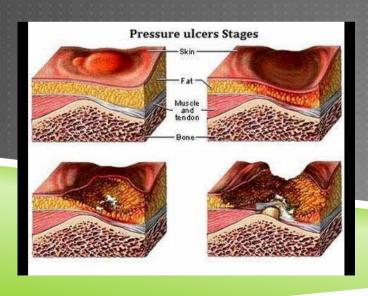


Goetz J Spinal Cord Med 1998

0.01

SKIN-INCIDENCE OF DECUBITI

- ► By age at injury
- Model SCI
 - ▶ 33.5% acute phase
 - ▶ 15-20% 1-5 y post
- Pediatric Center
 - ▶ 21% acute phase
 - ▶ 55% 1-5 y post



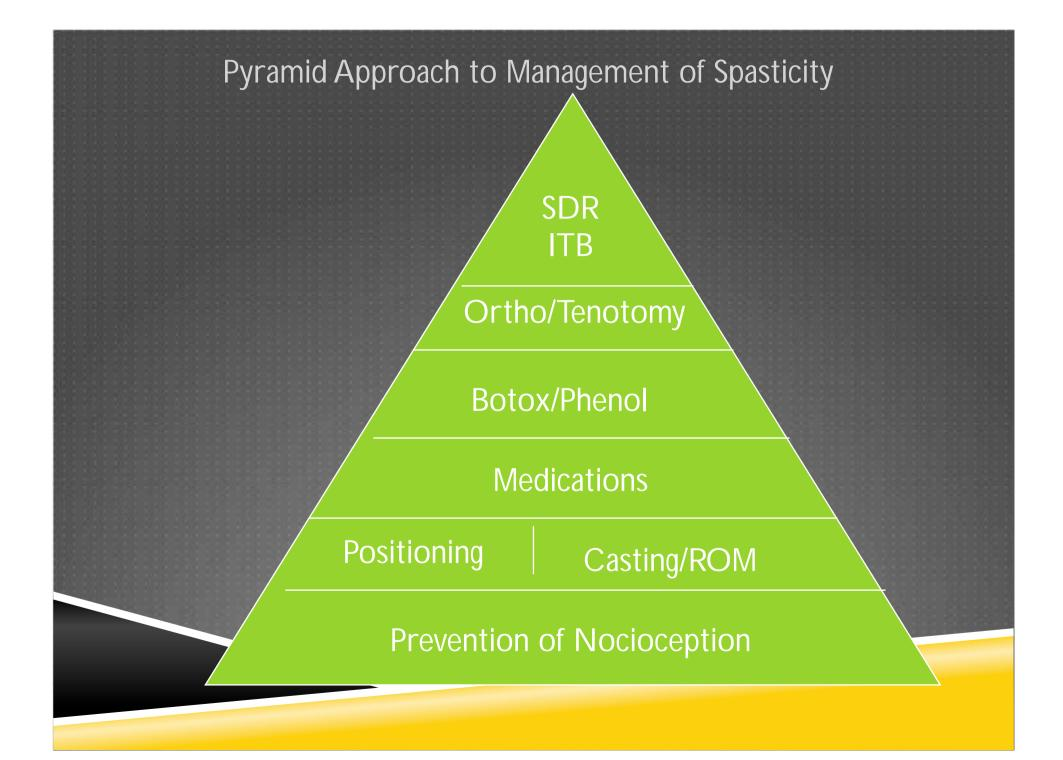
By injury characteristics
Quadriplegia

53.4% A
28.7 % B+

Paraplegia

39% A
18.3% B+

Vogel Orthop Nurs 2004



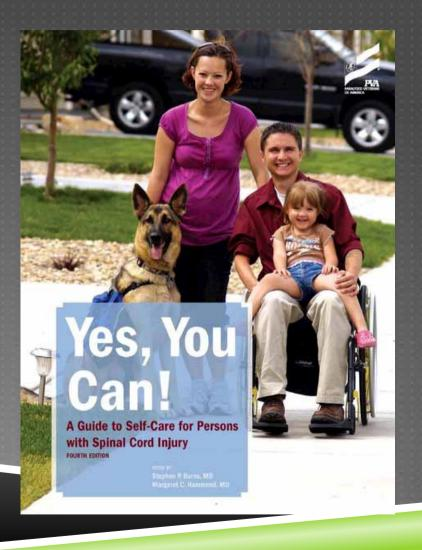
AUTONOMIC DYSREFLEXIA

- ► T6 and above
- Noxious stim below level of injury
- Vasconstriction below/ Vasodilation above level of injury
- Increased vagal tone
 - Bradycardia
- Symptoms
 - Headache
 - Sweating above level
 - ► Flushing
 - Nasal congestion

Acute Management

- Drain bladder
- ► Sit up
- Treat discomfort
- Nifedipine/ Nitroglycerine paste
- Prevention
 - Effective bowel and bladder program

EDUCATION



ACUTE SCI REHAB

- 44% significant improvement in function
 - No ASIA change
- Longer LOS
 - Higher discharge function
- Longer time to start rehab
 - Lower amount of change
- Lower initial function
 - Greater amount of change





Allen Spinal Cord 2009

CAREGIVER PERSPECTIVES OF ACUTE SCI REHAB

► What encouraged participation in school and community activities?

- ► 41% technical support
- 25% motivation and encouragement
- ▶ 17% education
- What was important post discharge?
 - 30% Involvement in activities
 - > 22% personal resilience
 - 13% involvement with others with disabilities



House, Spinal Cord 2009

CRITICAL CARE RELATED NEUROMUSCULAR WEAKNESS

- Evil sequelae of complete bedrestphysiologic and psychologic consequence 1944
- 28 days bedrest-23% decrease in strength in healthy subjects
- Scope-
 - > 25-50% critically ill patients
 - Up to 100% with SIRS and MOSF
 - Can start as early as 2 days

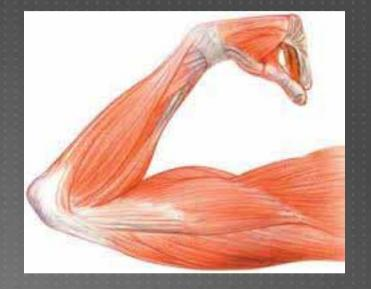
- Ventilated >7days
 - 45-58% abnormal emg
- Long term-ICU patients with NM weakness
 - 50% return to work in 1 year
 - 1 y post ICU d/c 66% 6min walk
 - 5y subjective weakness

Dock *JAMA 1944* Lipshutz *Anesth 2013* Fan *Respir Care* 2012

MUSCLES-MNEMONIC

Medications

- Undiagnosed neuromuscular disorder
- Spinal cord disorder
- Critical Illness Myopathy Polyneuropathy
- Loss of muscle mass
- Electrolyte disturbance
- Systemic Illness



Maramattom *Crit Care Med* 2006

CRITICAL ILLNESS NEUROMYOPATHY

- Disorder of
 - Peripheral nerve
 - NM junction
 - Muscle
 - Often coexist
- Work up
 - EMG CIP described 1984 sensorimotor axonal neuropathy
 - CK levels
 - Diagnosis impeded by sedation, delirium, encephalopathy

- Physical Exam
 - Nonfocal
 - Prox vs distal
 - Hyporeflexia



ETIOLOGY CRITICAL ILLNESS RELATED WEAKNESS

- Correlative/causative to
 - Bedrest
 - Inflammation, cytokines
 - Medications eg neuromuscular blockers, corticosteroids
 - Malnutrition
 - Electrolyte imbalance, hyperglycemia



- Critical illness neuromyopathy
- Toxicity
- Hypoxia
- Catabolism, decreased repair
 Indirect
 - Immobility, disuse atrophy



Hermans Cochrane Database Sys Rev 2009

Fan Respir Care 2012

INTERVENTIONS

- Limit triggering processesexcellent critical care
- Tight glycemic control best evidence
- Corticosteroids significant risk



- Mobility therapy in ICU, while intubated,
 - Sitting, progressing to ambulation goal
 - Cycle ergometer,
 - ► NMES
 - Video games
- More aggressive with PT vs nurses
- Family participation- 14% SPONTANEOUSLY

Hermans Cochrane Database Sys Rev 2009

Lipshutz Anesth 2013

ICU MOBILITY

- Early mobilization safe and feasible 24-72h in ICU
- Combine with sedation "holidays"
- No increase in cost
- Implement in 4 m
 - Culture change
 - Representation and champions
 - ICU providers
 - Physiatry
 - PT/OT

RT

Nursing




- Greater activity levels
- Improved functional outcomes,
- Shorter time to oob
- Decreased LOS-ICU and Hospital stay
- Decreased duration of ventilation
- Reduced mortality
- Shorter duration delirium
 - More active rehab

Schweickert *Lancet* 2009 Needham, *Arch Phys Med Rehabil* 2010

ABCDE BUNDLE

Awakening
Breathing
Coordination
Delirium

Early Mobility



Barriers

- Patient
- Clinician
- Protocol
- ICU contextual
- 12% implementation in setting of statewide initiative
- Bundle compliance 53% less with perceived high workload burden
- Early mobility adherence 59% less with perceived high difficulty to carry out
- 72% adherence on ventilator 97% adherence off ventilator

Costa *Chest* 2017 Boehm *Am J Crit Care* 2017

TBI REHAB IN CRITICAL CARE

Education

Consult on rehab issues presenting in acute phase

- Autonomic dysfunction
- Neurocognitive and Neurobehavioral dysfunction
 - Decreased arousal
 - Agitation
 - Executive dysfunction
- Spasticity
- Functional impairments
- Facilitate transitions for acute rehab



FAMILY EDUCATION

Prognosticate and start family education
 Anticipate potential areas of need based upon:

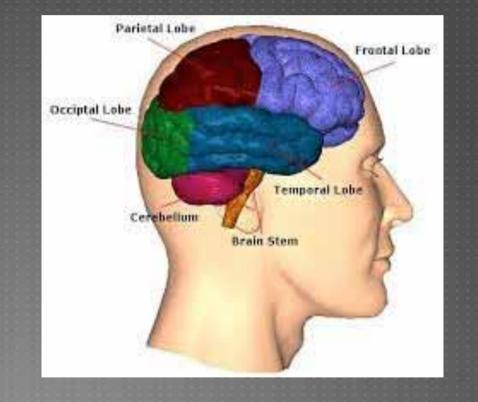
- Injury characteristics
- Initial course
- Premorbid state
- Care course

Guide family interactions and opportunities for care



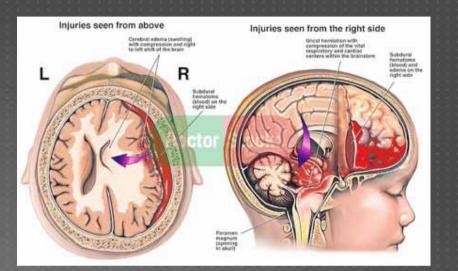
TBI COMMONLY INJURED AREAS

Areas of vulnerability
Frontal lobes
Temporal lobes
Midbrain
White matter connections



FUNCTIONS OF VULNERABLE AREAS


- Arousal
 Processing
 Attention
 Autonomic regulation
 Neuroendocrine function
 Sleep/wake regulation
 Memory
 Complex sensory gating
 Emotional and social regulation
- Motivation



RANCHO LOS AMIGOS SCALE

I
III
IV
V
VI
VII
VIII

No Response Generalized Response Localized response Confused, agitated Confused inappropriate Confused appropriate Automatic Appropriate Purposeful, appropriate



PAROXYSMAL AUTONOMIC INSTABILITY AND DYSTONIA -P.A.I.D.

Patients with severe Bl in low response state
Starts in ICU and may persist weeks to months
Intermittent
Diagnosis of exclusion ► A.K.A.

- Neurostorming
- Midbrain syndrome
- Hypothalamic instability
- Central fever



PATHOPHYSIOLOGY

- Dysfunction of autonomic centers in the thalamus and hypothalamus and their cortical and subcortical connections
- Release of controls
- Sympatho-excitatory center activation
- Cortically induced catecholamine release
- Thermoregulatory dysfunction
- Hypermetabolic state
- Blockage of inhibitory signals from midbrain to pontine and vestibular nuclei⇒dystonia



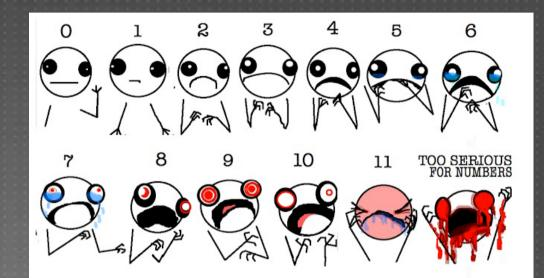
P.A.I.D. CRITERIA

► At least 1 cycle per day for >3 days +/- Triggered ► Constellation of: ► Tachycardia ► Tachypnea ► Hyperthermia ► Agitation ► Hypertension Diaphoresis Dystonic posturing



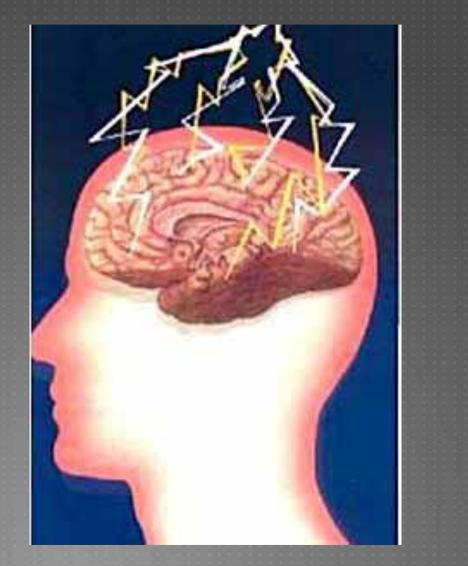
MIMICS-WHAT IT ISN'T

- Pain
- ► ↑ ICP
- Central fever
- Sepsis
- Subclinical seizure
- Agitation
- Withdrawal
- Autonomic dysreflexia
- Neuroleptic malignant syndrome
- Malignant hyperthermia



INTERVENTION FOR P.A.I.D.

Recognize it
Eliminate triggers
Pharmacologic management
Target symptoms
Safest options
Meds that address multiple symptoms simultaneously



PHARMACOLOGIC OPTIONS

- Bromocriptine-Dopamine agonists- DA withdrawal causes NMS
- Propranolol-Nonselective β-adrenergic blockadeaddress HTN
- Clonidine-A2 adrenergic agonist-treat sympathetic signs
- Ativan- Benzodiazepines- anxiolytic, muscle relaxant
- Dantrolene-direct muscle relaxant, reduce somatosympathetic spinal reflexes
- Baclofen-centrally acting muscle relaxant GABA analogue
- ITB w/intractable spasticity and storming
- Morphine Opioids- receptors found in brain cardiovascular nuclei, cardiovascular system cause analgesia, # RR # HR # BP Blackman Arc

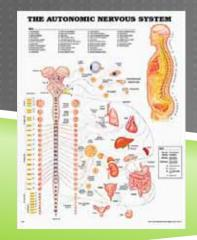




Blackman Arch of Neurology 2004

P.A.I.D./ AUTONOMIC DYSREGULATION

- P.A.I.D.-acute phenomenon in low level of response population-8-13% severe TBI in ICU population
- Can persist weeks to months. May continue >1yr.
- Duration is longest in anoxic injuries
- Autonomic dysregulation can persist and occur in patients with higher levels of function-5% acute rehab
 - Triggered by nocieptive stimuli
 - 5y post injury, triggered by injection



Baguley Am. J. of PM&R 2009

NEUROBEHAVIORAL INTERVENTION IN THE ICU

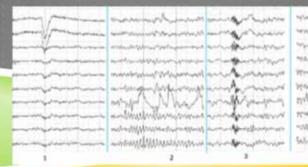
Environmental ▶ Pharmacologic Short term benefits Decreased need for sedation Improved participation in therapy Long term benefits?



EVALUATION OF NEUROBEHAVIORAL STATUS IN PICU

Pre-injury factors

- Psychiatric
- Developmental
- Substance abuse
- Progression through RLA stages
- Temporal relationships between medical and behavioral events
- Patient perception of threat
- Medication effects
- EEG- evaluate for subclinical seizures
- Assess cognition and emergence from PTA



COMMON NEUROBEHAVIORAL ISSUES

- Impairments in
 - Arousal
 - Cognition-memory and processing speed
 - Impulse control
 - Behavioral regulation-agitation

Executive dysfunction becomes apparent as delirium improves



NEUROBEHAVIORAL INTERVENTION

- Attention to medical issues
- Environmental modifications
- Avoid psychotropic side effects of medications when possible
- Treat pain
- Re-orient
- Consistency

- Limit perceived threat
- Regulate sleep/wake environment
- Physiologic feeding rhythms
- Errorless learning-proactive provision of correct information
- Coma stim

Arcinegas Crit Care Clinics 2008

NEURO-TRANSMITTERS

- Serotonin-
 - Mood
- Acetylcholine
 - Attention
 - Arousal
 - Memory
 - New learning acquisition and retention
 - Dopamine
 - Memory
 - Learning
 - Motivation



- Norepinephrine
 - Attention
 - Arousal
- ► GABA
 - Inhibitory neurotransmitter
- Glutamate
 - Learning
 - Memory long term

DECREASED AROUSAL, ATTENTION, PROCESSING ► Amantadine

- Augmentation of catecholamine, dopaminergic function
 - ▶ Ritalin
 - processing speed
 - high level attention
 - Bromocriptine
 - Sinemet

Spritzer The Neurol 2015

Giacino, N Engl J Med 2012 Patrick Brain Inj. 2003 Green Am J PM&R 2004 Meythler J Head Trauma Rehab 2002

- ► Fatigue
- Distractibility
- Arousal
- Orientation
- Initiation
- Purposeful movement
- Attention
- Concentration
- Sequencing and processing time

Greater recovery from early VS and MCS

> AMANTADINE MANTADINE HC

AGITATION

► Types

- Social
- Predatory (purposeful acts)
- Defensive- most like TBI agitation
- Animal models
 - Damage to
 - Hypothalamus
 - periaquaductal gray
 - limbic structure damage
 - Confrontational situations
 - ► ↑DA ↓serotonin



Lombard Am. J. PM&R 2005

AGITATION MANAGEMENT

Environmental and behavioral intervention

Calm, reassuring, predictable, limit perception of threat

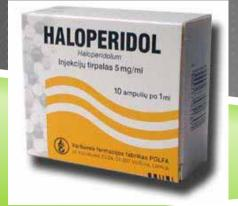
Pharmacotherapy

Address dysregulation of dopaminergic and cholinergic function
More evidence for normalizing dopaminergic function
Typical and atypical antipsychotics
Sedating medications



TYPICAL ANTIPSYCHOTICS

- Typical D2 receptor blockade side effects
 - Cognitive impairment
 - Extrapyramidal symptoms
- ► Haldol at 10mg /day 80% of striatal D2 receptors are occupied-↑ SE
- Animal studies suggest long term cognitive compromise from high dose long term use
- Clinical studies showed increased duration of PTA



Kline *Critical Care Med* 2007 Rao *Arch Phys Med Rehabil* 1985 Free *Exp Neurol* 2017

ATYPICAL ANTIPSYCHOTICS

- Combination therapy can be necessary and effective
- Early clinical studies are promising
- Atypicals-Act at various sites
 - Serotonin
 - Dopamine
 - αl adrenergic
 - Muscarinic
 - Histamine-I receptors



Elovic J Head Trauma Rehabil 2008

REHABILITATION COURSE FOR TBI

Provide a period of intensive intervention:

- Promote functional recovery of skills
- Family education
- Support re-entry into community and family:
 - Skill development
 - Education of key people to provide a supportive environment
- Provide long term support:
 - Understand needs
 - Identify strengths
 - Address specific deficits



SUMMARY

- Many opportunities for partnership of Rehabilitation and Acute/Critical care providers
- Improved acute critical care process
- Efficient, effective rehabilitation intervention
- Improved patient and family support
- Improved understanding of long term outcomes of acute/critical care interventions with cooperative research efforts

